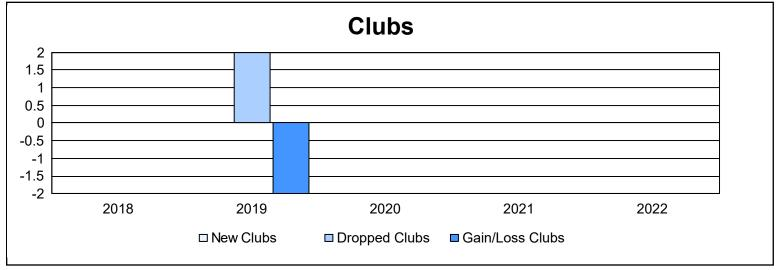
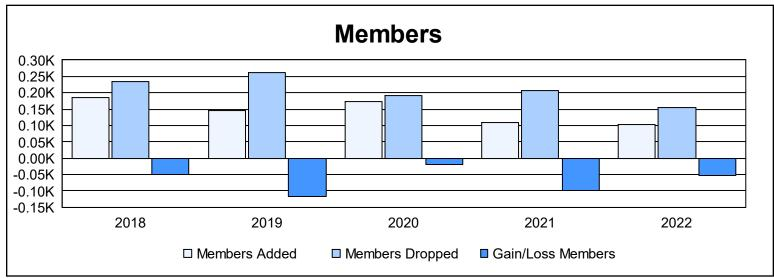
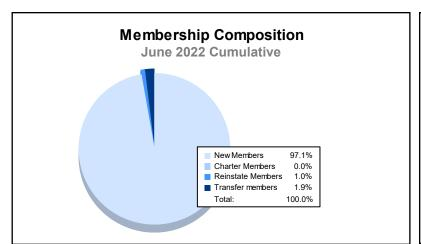
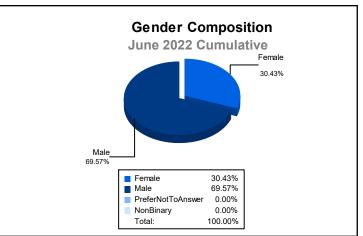
District 334 E As of June 2022 Cumulative

| Year | New Clubs | Dropped Clubs | Gain/ Loss Clubs | New Members | Charter Members | Reinstate Members | Transfer Members | Total Member Added | Total Members Dropped | Gain/ Loss Members |
|-----------|--------------|------------------|------------------------|----------------|--------------------|----------------------|---------------------|--------------------------|-----------------------------|--------------------------|
| 2017-2018 | 0 | 0 | 0 | 176 | 0 | 7 | 1 | 184 | 235 | -51 |
| 2018-2019 | 0 | 2 | -2 | 139 | 0 | 3 | 5 | 147 | 263 | -116 |
| 2019-2020 | 0 | 0 | 0 | 167 | 0 | 3 | 2 | 172 | 191 | -19 |
| 2020-2021 | 0 | 0 | 0 | 104 | 0 | 4 | 0 | 108 | 206 | -98 |
| 2021-2022 | 0 | 0 | 0 | 100 | 0 | 1 | 2 | 103 | 156 | -53 |
| Average | 0 | 0 | 0 | 137 | 0 | 4 | 2 | 143 | 210 | -67 |









MBR0065 Page 2 of 2 8/10/2022 3:05:46PM